February 2023

# Elmwood Park Market Insights

# Elmwood Park

FEBRUARY 2023

UNDER CONTRACT

UNITS SOLD

Feb 2022

% Chanae

Increase From Feb 2022 Feb 2022

## **Property Statistics**

		reb 2023	reb zuzz	% Change
Overall	AVERAGE DOM	78	93	-16%
	% OF ASKING PRICE	101%	99%	
	AVERAGE SOLD PRICE	\$356,750	\$470,000	-24.1%
	# OF CONTRACTS	14	13	7.7%
	NEW LISTINGS	6	11	-45%
Houses	AVERAGE DOM	87	93	-6%
	% OF ASKING PRICE	96%	99%	
	AVERAGE SOLD PRICE	\$448,667	\$470,000	-5%
	# OF CONTRACTS	14	11	27%
	NEW LISTINGS	6	9	-33%
Condo/Co-op/TH	AVERAGE DOM	51	-	-
	% OF ASKING PRICE	116%	-	
	AVERAGE SOLD PRICE	\$81,000	-	-
	# OF CONTRACTS	0	2	0%
	NEW LISTINGS	0	2	0%

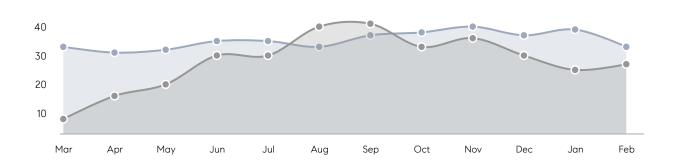
Feb 2023

# Elmwood Park

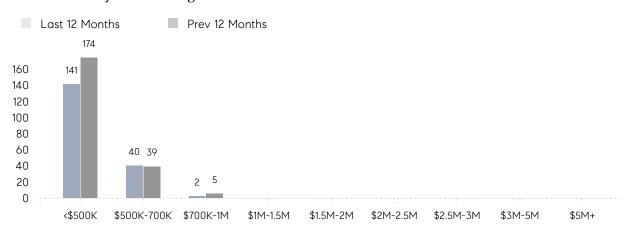
#### FEBRUARY 2023

### Monthly Inventory

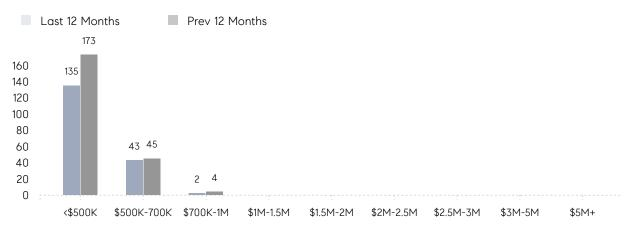




## Contracts By Price Range



## Listings By Price Range



# COMPASS



Compass makes no representations or warranties, express or implied, with respect to future market conditions or prices of residential product at the time the subject property or any competitive property is complete and ready for occupancy or with respect to any report, study, finding, recommendation or other information provided by Compass herein. Moreover, no warranty, express or implied, is made or should be assumed regarding the accuracy, adequacy, completeness, legality, reliability, merchantability or fitness for a particular purpose of any information, in part or whole, contained herein. All material is presented with the understanding that Compass shall not be deemed to provide legal, accounting or other professional services. This is not intended to solicit the purchase or sale of any property. Any and all such warranties are hereby expressly disclaimed. Equal Housing Opportunity.

© Compass. All Rights Reserved. This information may not be copied, used or distributed without Compass' consent.